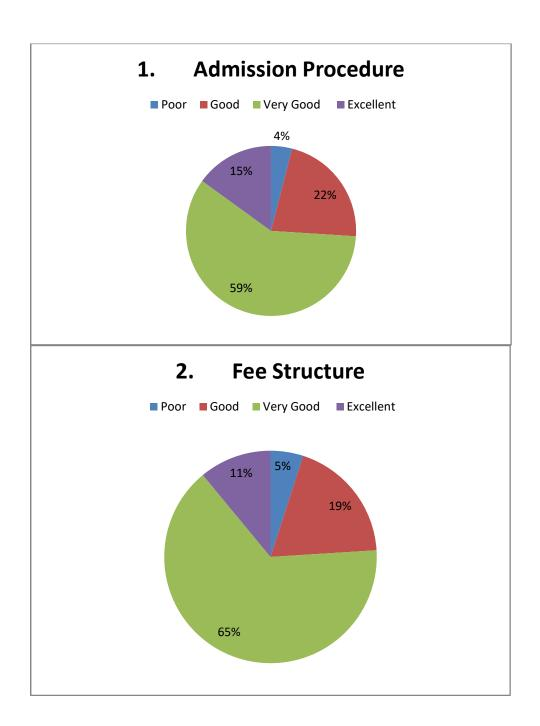


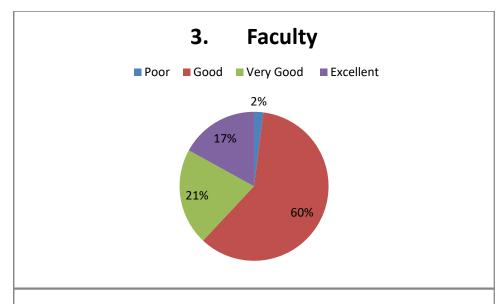
Chaiduar College

STUDENT SATISFACTION SURVEY (SSS), SESSION: 2022-2023

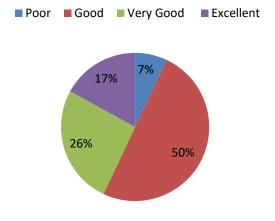
The STUDENT SATISFACTION SURVEY (SSS) was conducted among the outgoing students of Chaiduar College for the session 2022-23. The survey was conducted with the help of a 20 point questionnaire. These 20 points encompassed various categories such as 'Admission, Administration, Fee', 'Teaching Learning Process', 'Effectiveness of Teaching and Communication', 'Teaching Learning Resources', 'Facilities and Amenities', 'Student Support and Counseling', etc. The students were asked to grade each point/question with rating scale: 1-Poor, 2-Good, 3-Very Good, 4-Excellent. The SSS was framed to measure the students' levels of satisfaction on Admission Procedure, Fee Structure, Faculty, Laboratories and Equipment, Class rooms, Sports and Cultural Facilities, Hostel facility, Library Facilities, Canteen facility, Sanitation, Teacher-Student Relationship, Regularity of classes, Departments, Handling of Student Grievances at the college, College Administration, Support from administrative office staff, Information Technology and Computer facilities, Career Oriented/Vocational courses, Care for Environment, The level of your satisfaction regarding your overall academic experience in the college The responses were analyzed below in a table form:

Points to be Graded	Students' responses in percentage (%)			
	Poor	Good	Very Good	Excellent
1. Admission Procedure	4%	22%	59%	15%
2. Fee Structure	5%	19%	65%	11%
3. Faculty	2%	60%	21%	17%
4. Laboratories and Equipment	7%	50%	26%	17%
5. Class rooms	4%	57%	18%	21%
6. Sports and Cultural Facilities	6%	51%	30%	13%
7. Hostel facility	9%	52%	29%	10%
8. Library Facilities	2%	60%	16%	12%
9. Canteen facility	7%	39%	45%	9%
10. Sanitation	10%	68%	16%	6%
11. Teacher-Student Relationship	1%	32%	64%	3%
12. Regularity of classes	2%	20%	35%	43%
13. Departments	5%	16%	62%	17%
14. Handling of Student Grievances at the college	0%	7%	55%	38%
15. College Administration	1%	17%	38%	44%
16. Support from administrative office staff	2%	13%	70%	15%
17. Information Technology and Computer facilities	8%	12%	65%	15%
18. Career Oriented/Vocational courses	11%	54%	25%	10%
19. Care for Environment	2%	21%	60%	17%
20. The level of your satisfaction regarding your overall academic experience in the college	1%	20%	23%	76%

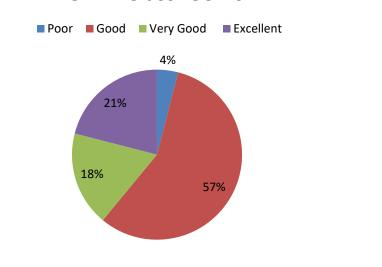


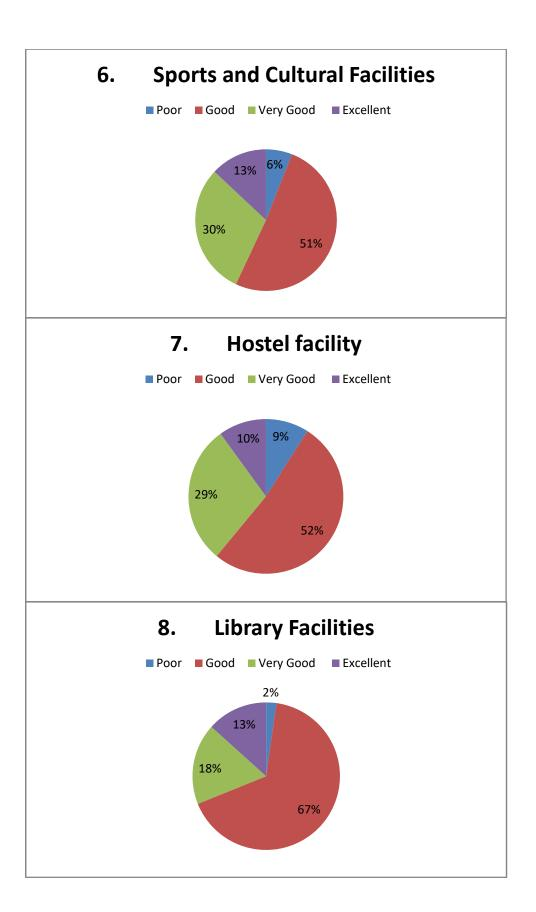


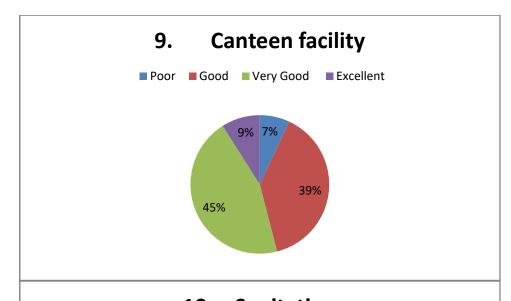
4. Laboratories and Equipment

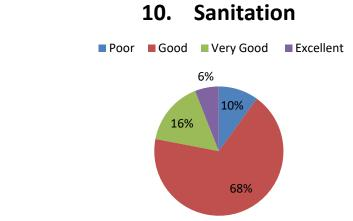


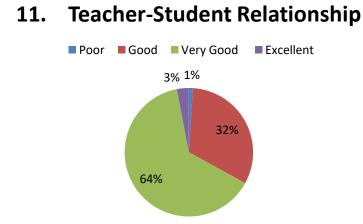




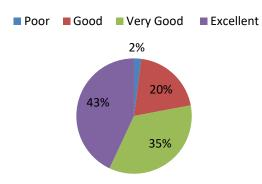




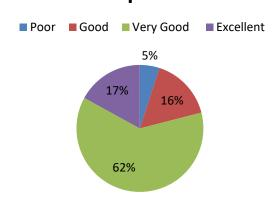




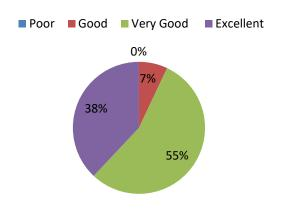




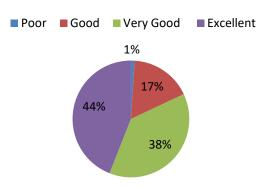
13. Departments



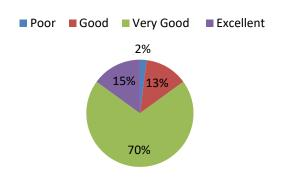
14. Handling of Student Grievances at the college



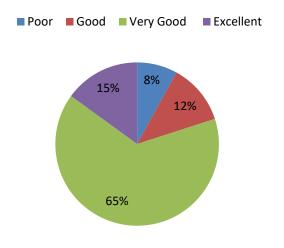




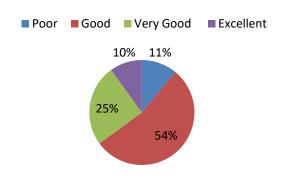
16. Support from administrative office staff



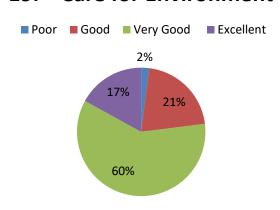
17. Information Technology and Computer facilities



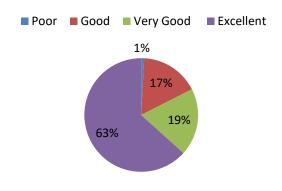




19. Care for Environment



20. The level of your satisfaction regarding your overall academic experience in the college



Principal
Chaiduar Collage
Gohpur, Biswanath